
auch ORANGE

Purchase Price List Prices = invoice prices in Euro 17.02.2023 SB\_SIS valid from 01.04.2023 until revoked

## COLEEN rauch ORANGE +



Carcase/Front/Applications	Interior colour	Colour code
white matt/graphite matt app., Basalt colour glass	Structure grey	Z2400



white matt

Basalt colour glass


Supplier: Möbelwerke Mastershausen GmbH

Matching rauch ORANGE + accessories 4.0 can be found after the wardrobes.

Details of our made-to-measure service can be found after the wardrobes.

# Quality features





dimensions approximate in cm

## Signed and sealed quality

ISS

#### Quality in detail

#### Wardrobe

Carcase and passepar-<br/>touts:Easy-care colour surface inside and outFront:colour/colour glassLighting:LED lighting (with transformer and foot switch)

Bed

000	
Headboard:	Colour surface, colour gla
Bed frame:	Colour surface
Mattress height:	4-way adjustable
Lighting:	LED lighting

#### Bedside tables and matching pieces

Wardrobe carcase features

Functional and timeless interior design

Optimum wardrobe dimensions

Wardrobe widths:

Usable depth:

Interior colours:

Sturdy shelves:

Metal runners:

Dust protection

drill holes:

Elegant plinth height:

Inconspicuous pattern of

Height:

Carcase:	Easy-care colour surface inside and out
Front	Colour surface
Drawers:	on silent ball-bearing runners, open partially, with cush- ioned self-closing mechanism

#### Made-to-measure range:

We can provide made-to-measure solutions on request. Customised and unique solutions are possible for virtually any room situation.

Take advantage of the maximum possible storage space, achieved thanks to:

match the respective carcase colour

22 mm thick, with double bevels and

with optional cushioning on the doors

200 - 280 cm

Enhanced style and elegance in both presentation and inner values:

32 mm visible

3 mm diameter

bolted angle brackets

223 cm

57 cm

#### Material information

#### Colour Furniture with colour finish has an evenly attractive, hard-wearing



WOODMAX

### Load-bearing capacity

The load limits for all furniture and extras can be found in the load table at:

surface. The surfaces are coated with very high-quality, easy-care

https://qrco.de/rauch-belastungstabelle

#### WOODMAX chipboard

furniture decor foil.

This healthy green-wood chipboard was designed specifically for use in living areas. Our Woodmax chipboard is made only from pollutant-free small-diameter logs and windfall timber from sustainably managed forestry operations in regional woods.

#### Our natural raw material

Rauch has won various awards for the material used in its boards. Strict tests by impartial institutes consistently confirm that our materials and processes are not harmful to health.

#### Award-winning and certified



made in GERMANY

#### **10 years rauch manufacturer's warranty.** Warranty terms and conditions on rauchmoebel.com/garantie and in information enclosed with the product.

#### Sustainability

Rauch was awarded the title of "Germany's most sustainable medium-sized company 2014" because we are consistent in pursuing our objective of offering ecologically and socially sustainable furniture at affordable prices.

#### Made in Germany

High-quality materials, state-of-the-art technology and perfect workmanship – for more than 120 years the name Rauch has been synonymous with reliable and durable quality furniture, made in Germany.

The certificate of origin labels furniture from Germany that meets strictly defined criteria. Construction, assembly, quality checks and the relevant manufacturing process takes place in Germany.



GÜTEZEICHEN

#### The "Golden M" The Golden M is

The Golden M is a sign that furniture has been tested for quality, safety and healthy living. So you can rest assured that you are buying quality furniture with good, reliable properties



Dust brushes on the doors prevent dust penetration. See rauch ORANGE + ACCESSORIES 4.0 for robe accessories.



	Carcase/Front/Applications	Colour code PG	Interior colour	Accessories		
	white matt/App. Matt graphite, Basalt colour glass	Z2400 1	Structure grey	Z3017		
BEDS	Comfort beds with applications and adj	ustable fittings for mattress heig	ght. Headboard with	basalt colour glass	. Side height: 49 cm.	
without lighting W 160 cm W 180 cm	Inlet depths slatted frame:         Upper edge of bed side to lowest support height - max. 17,6 cm         49 cm					
	bed	bed	bed		bed	
	160x190 ↔288 cm ‡102 cm ∠*197 cm BG 31	160x210 ↔288 cm ‡102 cm 1⁄217 cm BG	<b>33 180x190</b> ↔ 308	cm ‡102 cm ∠*197 cm <b>E</b>	<b>3G 36 180x210</b> ↔ 308 cm \$102 cm 2*217 cm <b>BG 38</b>	
	160x200 ↔288 cm ‡102 cm 2207 cm BG 32	160x220 ↔288 cm ‡102 cm 2227 cm B0	<b>534</b> 180x200 ↔ 308	3 cm ‡102 cm √207 cm	<b>BG 37</b> 180x220 ↔ 308 cm ‡102 cm 227 cm <b>BG 39</b>	
Article PG Price	5800	5800	5800		5800	

BEDS	Comfort beds with applications and adjustable fittings for mattress height. Headboard with basalt colour glass. Side height: 49 cm.				
without lighting					
W 200 cm	Upper ec	<b>ths slatted frame:</b> Ige of bed side to lowest sup- Iht - max. 17,6 cm Ile in 2,5 cm steps upwards)			
	bed	bed			
	200x190 ↔328 cm ‡102 cm 197 cm BG 41	200x210 ↔ 328 cm \$102 cm 217 cm BG 43			
	200x200 ↔ 328 cm ‡102 cm 2207 cm BG 42	200x220 ↔ 328 cm ‡102 cm 2227 cm BG 44			
Article PG Price	5800	5800			

BEDS	Comfort beds with applications and he	adboard lighting. With adjustable fittings	s for mattress height. Headboard with ba	salt colour glass. Side height: 49 cm.		
with lighting	~					
W 160 cm W 180 cm	Inlet depths slatted frame:         Upper edge of bed side to lowest sup-         port height - max. 17,6 cm         (adjustable in 2,5 cm steps upwards)					
	bed	bed	bed	bed		
	160x190 ↔288 cm ‡102 cm 1⁄2197 cm BG 31	160x210 ↔288 cm ‡102 cm 2217 cm BG 33	180x190 ↔ 308 cm ‡102 cm 1/197 cm BG 36	180x210 ↔308 cm ‡102 cm 2217 cm BG 38		
	160x200 ↔288 cm ‡102 cm ∠207 cm BG 32	160x220 ↔288 cm ‡102 cm 2227 cm BG 34	180x200 ↔308 cm ‡102 cm 1⁄207 cm BG 37	180x220 ↔ 308 cm ‡102 cm 2227 cm BG 39		
Article PG Price	5801	5801	5801	5801		



Purchase Price List17.02.2023 SB\_SISPrices = invoice prices in Eurovalid from 01.04.2023 until revoked

	Carcase/Front/Applications	Colour code	PG	Interior colo	ur	Accessories		
	white matt/App. Matt graphite, Basalt colour glass	Z2400	1	Structure g	rey	Z3017		
BEDS	Comfort beds with applications and he	adboard lighting. With	adjustable	e fittings f	or mattress	height. Headboar	d with ba	asalt colour glass. Side height: 49 cm.
with lighting W 200 cm	Upper ev · · · · · · · · · · · · · · · · · · ·	<b>ths slatted frame:</b> Jge of bed side to lowest sup Jht - max. 17,6 cm ple in 2,5 cm steps upwards)	)-	8		6 m	220V	This product contains a light source of the ener- gy efficiency class E. EPREL 766774
	bed	bed						
	200x190 ↔ 328 cm ‡102 cm 🖍 197 cm BG 41	<b>200x210</b> ↔ 328 cm \$102 cm	∠²217 cm <b>BC</b>	5 43				
	200x200 ↔ 328 cm ‡102 cm 1⁄207 cm BG 42	<b>200x220</b> ↔ 328 cm ‡102 cm	n √227 cm <b>B</b>	G 44				
Article PG Price	5801	5801						

BEDS	Plinth drawers in application colour, Set of 2 on castors, incl. plinth panels						
W 160 cm W 180 cm							
	plinth drawer	plinth drawer	plinth drawer	plinth drawer			
	160x190 BG 31	160x210 BG 33	180x190 BG 36	180x210 BG 38			
	160x200 BG 32	160x220 BG 34	180x200 BG 37	180x220 BG 39			
Article PG Price	0370	0370	0370	0370			

BEDS	Plinth drawers in application colour, Set of 2 on castors, incl. plinth panels					
W 200 cm						
	plinth drawer	plinth drawer				
	200x190 BG 41	200x210 BG 43				
	200x200 BG 42	200x220 BG 44				
Article PG Price	0370	0370				



		[	Carcase/Front/Applications	Colour code	PG	Interior co	lour	Accessories	
			white matt/App. Matt graphite, Basalt colour glass	Z2400	1	Structure	grey	Z3017	
BEDS			Extras for beds						
				Please order using colour code Not in connection with plinth di	rawers!	~`@`~	LED / DEL 1.	TRAFO           12V           Image: Second state           Image: Second state	
			bed drawer damper	set of 2 LED lights			This product co energy efficien	ntains a light source of the cy class G.	
			set of 2	indirect bedside lighting with m	iotion sensor		2,	,	
			↔2 cm ‡1 cm 1⁄2 cm	↔2 cm ‡3 cm 1⁄28 cm					
Article	PG	Price	2200	2009					

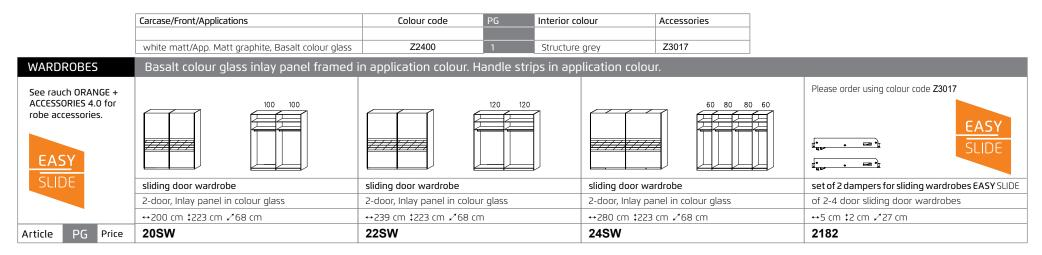
MATCHING PIECES	Top in contrast colour						
Soft CLOSE - JOING OF							
	bedside tables, pair for hanging	chest	chest	chest			
	1 drawer	4 drawers	4 drawers	1-door, hinged left, 4 drawers			
	↔61 cm ‡23 cm 1⁄241 cm	↔61 cm ‡84 cm 🖍 41 cm	↔121 cm ‡84 cm ∠*41 cm	↔121 cm ‡84 cm ∠*41 cm			
Article PG Price	N800	B800	B801	B803			

MATCHING PIECES	Top in contrast colour					
SOFT CLOSE . WITH SOFT CLOSE . SUPPORT						
	chest	chest	wall mirror			
	2-door	2-door, 4 drawers				
	↔121 cm ‡84 cm ∠*41 cm	↔182 cm ‡84 cm ∠41 cm	↔120 cm ‡55 cm 2⁄2 cm			
Article PG Price	B804	B807	0838			



 Purchase Price List
 17.02.2023 SB\_SIS

 Prices = invoice prices in Euro
 valid from 01.04.2023 until revoked



PASSEPAR	RTOUT	for sliding door robes, in application colour						
without ligh	hting							
		passepartout	passepartout	passepartout				
		for sliding wardrobe 200cm	for sliding wardrobe 240cm	for sliding wardrobe 280cm				
		↔212 cm ‡227 cm 🖍71 cm	↔250 cm ‡227 cm よ71 cm	↔292 cm ‡227 cm 🖍71 cm				
Article P	G Price	3100	3102	3105				

PASSEPARTOUT	for sliding door robes, in application co	lour		Lighting
with lighting				830 cm       Image: State S
	passepartout	passepartout	passepartout	gy efficiency class G.
	with lighting, for sliding wardrobe 200cm	with lighting, for sliding wardrobe 240cm	with lighting, for sliding wardrobe 280cm	
	↔212 cm ‡227 cm よ71 cm	↔250 cm ‡227 cm 🖍71 cm	↔292 cm ‡227 cm 🖍71 cm	
Article PG Price	3110	3112	3115	

## COLEEN rauch ORANGE +



	Carcase/Front/Applications	Colour code PG	Interior co	lour	Accessories	-	
	white matt/App. Matt graphite, Basalt colour glass	Z2400		Structure	grey <b>Z3017</b>	Z3017	
MADE-TO-MEASURE					APN No.	Price	
Sliding door wardrobe	Shorten depth, 20SW and 22SW				302		
	Shorten depth, 24SW				304		
	Shorten height, 20SW and 22SW				680		
	Shorten height, 24SW				682		
	Angled to the rear, 20SW and 22SW (to a max. 35 cm from rear edge)				172		
	Angled to the rear, 24SW (to a max. 35 cm from rear edge)				174		
	Back angle (notch for fireplace)				160		
Passepartout	Shorten height of passepartout				130		
Bed combination	Shorten width of bed with or without lighting in bedside table panel (by max. 16 cm per side), without bedside tables!			267			
	Shorten height of headboard by 10 cm (fixed measurement), only for beds without lighting (involves removal of top horizontal profile)			238			
Bedside cupboard/Panels	Bedside table set width shortening (max. 16 cm per	bedside table)			2x 242		
Cupboards	Narrow cupboards width shortening (max. by 15 cm)				246		
	Wide cupboards width shortening (max. by 30 cm)				246		
	2-door cupboard width shortening (on both sides max. by 30 cm, or shortened to 1 door)				248		
	Cupboard/drawer unit width shortening in drawer area (max. 15 cm)				246		
	Cupboard/drawer unit width shortening in cupboard area (max. 15 cm)				248		
	Combi cupboard width shortening, (on both sides, by max. 30 cm)				248		
	Shorten the height of all cupboards (cupboards with drawers: by whole drawers only)				250		
Other	Fascia material, colour finished on both sides, 16 mm thick, m	ax. 235.2 x 58.6 cm (min. 10 c	m cuttina wid	th) per sam	260		

More made-to-measure options are available on request! Technical department telephone number: Silke Steffen 06545 81-821